

<u>RICHMOND</u> HOSPITAL 2008



INFORMATICS BULLETIN

CONTENTS

VISSION & MISSION	3
FACILITY INFORMATION OFFICER'S COM- MENT	4
INFORMATICS PERSONNEL	5
INFORMATION FLOW	6
THE F.I.O PROVIDES THE FOLLOWING INFOR- MATION.	7
STATISTICS, REPORTS AND DATA PERTAINIG TO RICHMOND HOSPITAL	8-13
CONCLUSION	14
THE END	15


INFORMATICS DEPARTMENT:

VISION:

TO HARVEST AND PROVIDE A HOLISTIC OVERVIEW OF PER-TINENT DATA THAT PROCESSES AND CULMINATES IN AN IN-FORMATION SYSTEM THAT IS SOUGHT AFTER AND UPON WHICH MANAGEMENT DECISIONS ARE MADE.

MISSION:

TO CREATE AN ENABLING ENVIROMENT TO IMPROVE AND SUPPORT THE HOSPITAL INFORMATION SYSTEM FOR EVALUATION AND SERVE THE NEEDS OF RICHMOND HOSPI-TAL.




FACILITY INFORMATION OFFICER'S COMMENT:

THE UTILISATION OF INFORMATION AS A MANAGEMENT TOOL HAS BEEN LARGELY ACCEPTED BY THE MANAGE-MENT OF RICHMOND HOSPITAL. MONITORING THE TRENDS OVER THE PAST FEW MONTHS HAS ASSISTED IN PLANNING AT ALL LEVELS.

RICHMOND HOSPITAL HAS THEREFORE ESTABLISHED AN IN-FORMATION TASK TEAM TO ENSURE THAT DATA LEAVING THE HOSPITAL AT THE END OF EACH MONTH IS OF HIGH QUALITY.

IN THE PAST THE IMPORTANCE OF STATISTICS WAS UNDER-ESTIMATED NATION WIDE THUS LEAVING THESE SYSTEMS FRAGMENTED AND OVERLOOKED. WITH THE PARA-DIGMSHIFT AND EMPHASIS BEING PLACED ON INFORMA-TION WE ARE GRADUALLY MOVING TOWARDS AN INTE-GRATED INFORMATION SYSTEM.

CONVERTING INFORMATION INTO KNOWLEDGE IDENTIFIES THE DEFICIENCIES AND EFFICIENCIES AND ALLOWS FOR IM-PROVEMENT AND APPRAISAL THUS ALLOWING RICHMOND HOSPITAL TO FUNCTION MORE EFFICIENTLY AND OFFER BETTER SERVICE DELIVERY IN THE FUTURE.





INFORMATICS PERSONNEL

MR. Sudheshan Pillay—Facility Information Officer



INFORMATION FLOW



WARD/ DEPARTMENT

SISTER IN CHARGE \/ DEPT. MANAGER

DATA CAPTURER

FACILITY INFORMATION OFFICER

PROVINCIAL INFORMATION OFFICER

NATIONAL

WORLD HEALTH ORGANISATION

THE F.I.O PROVIDES THE FOLLOWING INFORMA-TION/ DATA:

- * HIV/ AIDS DATA
- * TB PERFORMANCE INDICATORS
- * PHARMACY STATISTICS
- * LAB STATISTICS
- * SOCIAL WORK STATISTICS
- * IN-PATIENT INFORMATION
 - ADMISSIONS
 - DEATHS
 - DISCHARGES
 - ABSCONDMENTS
 - TRANSFERS
 - BED STATUS
- * COMPILATION OF CLIENT SATISFACTION REPORTS
- * PROVISION OF SUMMARY AND COMPARITIVE REPORTS ON DATA PERTAINING TO RICHMOND HOSPITAL.
- * ANY INFORMATION REGARDING TO COMPUTER EQUIPMENT INCLUDING HARDWARE AND SOFT-WARE

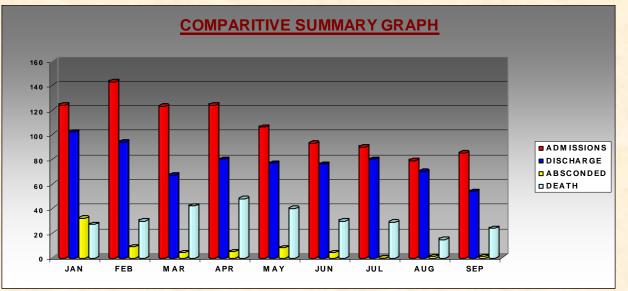




INPATIENT DATA:

ELEMENT	JAN	FEB	MAR	APR	MAY	JUN	JUL	AUG	SEP	ост
ADMISSIONS	124	143	123	124	106	93	90	79	85	
DISCHARGE	102	94	67	80	77	76	80	70	54	
ABSCONDED	32	9	4	5	8	4	0	1	1	
DEATH	27	30	42	48	40	30	29	15	24	

Graph showing the number of Admissions, Discharges, Abscondments and Deaths for the year 2008



ADMISSIONS GRAPH 140 120 100 80 60 Admissions 40 20 January February M arch April M ay June July August

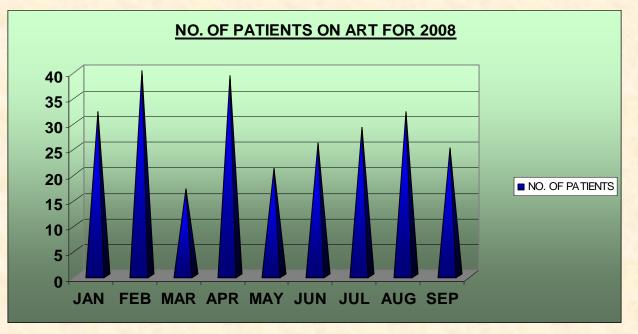
Months

Graph showing the difference in the number of patients admitted for the first quarter of 2008.

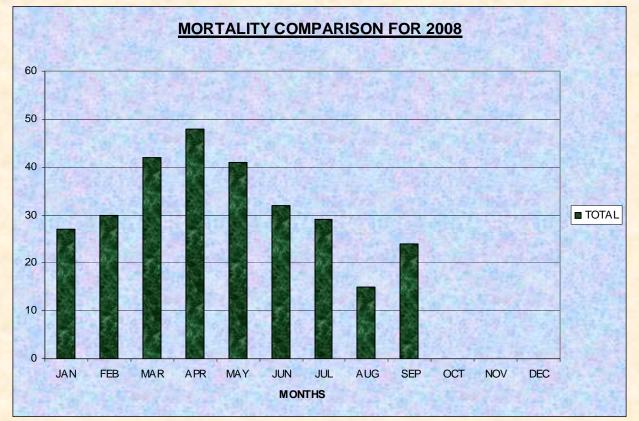
Page 8

NUMBER OF PATIENTS ON ART FOR THE YEAR 2008										
	JAN	FEB	MAR	APR	MAY	JUN	JUL	AUG	SEP	
NO. OF PATIENTS	32	40	17	39	21	26	29	32	25	

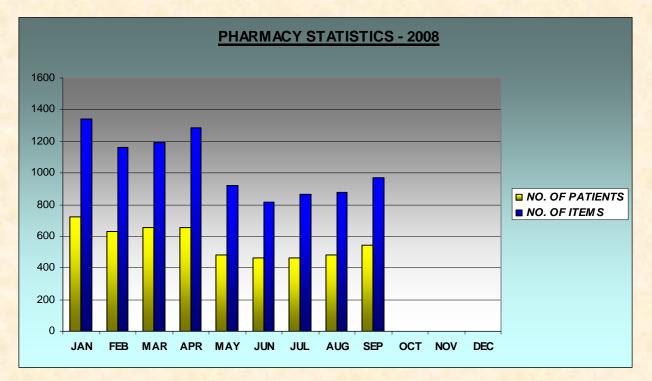
Graph showing the number of patients on ART for 2008



GRAPH SHOWING THE MONTHLY MORTALITY RATE FOR THE YEAR 2008

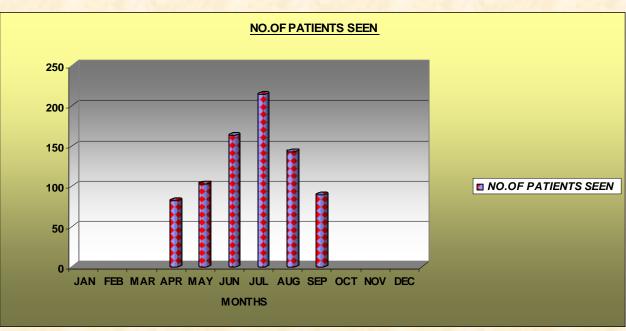


Page 9



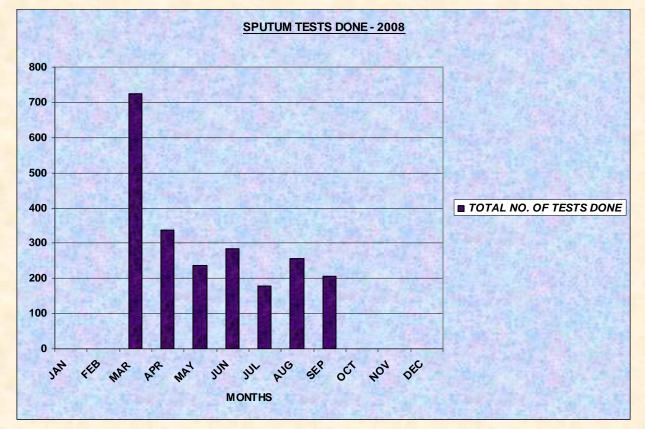
Graph showing the number of items dispensed for the first quarter of 2008

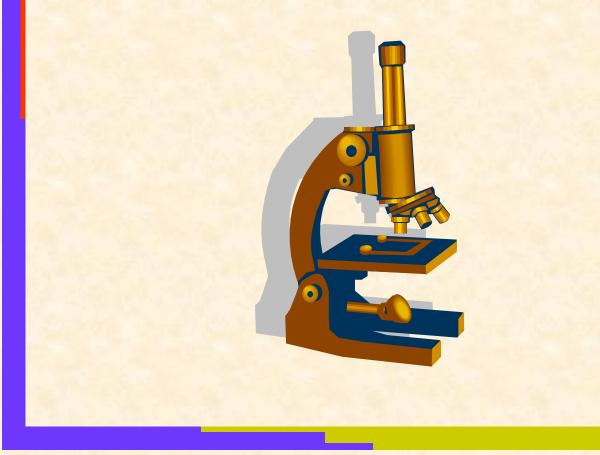
SOCIAL WORK STATISTICS



Graph showing the number of patients seen in the Social Work Department

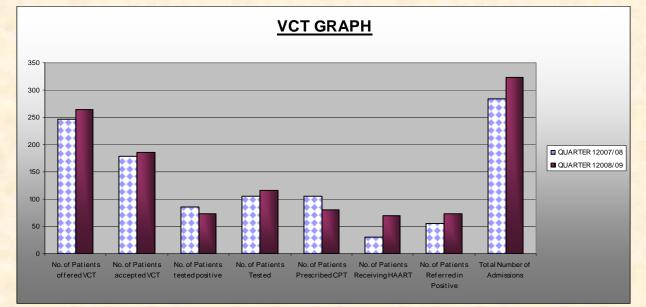
Graph showing the total number of sputum tests done at Richmond Hospital.

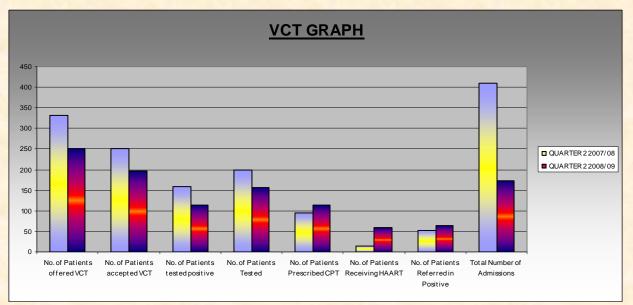




HIV/ AIDS INDICATORS: 2008/2009

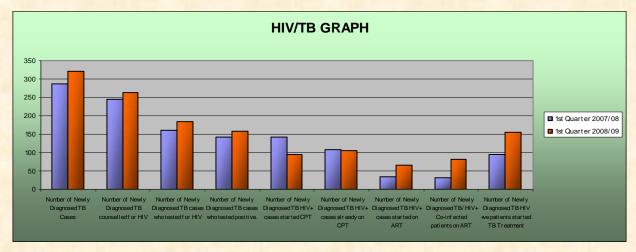
Indicators	QUARTER 1	QUARTER 1	QUARTER 2	QUARTER 2	
Newly Diagnosed TB Cases (New +Re- treatment cases)	2007/08	2008/09	2007/08	2008/09	
No. of Patients offered VCT	246	264	332	251	
No. of Patients accepted VCT	179	185	252	196	
No. of Patients tested positive	86	73	158	114	
No. of Patients Tested	105	116	199	157	
No. of Patients Prescribed CPT	106	80	95	114	
No. of Patients Receiving HAART	31	70	15	59	
No. of Patients Referred in Positive	56	74	52	63	
Total Number of Admissions	284	324	410	173	

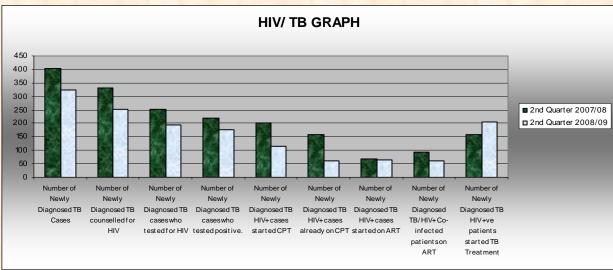




1D/111V KEI OK1. 2007/2008 AND 2008/200915						
Indicators	1st Quarter	st Quarter 2nd Quarter				
Newly Diagnosed TB Cases (New +Re-treatment cases)	2007/08	2008/09	2007/08	2008/09		
Number of Newly Diagnosed TB Cases	286	322	402	324		
Number of Newly Diagnosed TB counselled for HIV	246	264	332	251		
Number of Newly Diagnosed TB cases who tested for HIV	161	185	252	196		
Number of Newly Diagnosed TB cases who tested positive.	142	158	221	177		
Number of Newly Diagnosed TB HIV+ cases started CPT	142	95	200	114		
Number of Newly Diagnosed TB HIV+ cases already on CPT	107	104	159	63		
Number of Newly Diagnosed TB HIV+ cases started on ART	33	65	69	64		
Number of Newly Diagnosed TB/HIV+ Co-infected patients on ART	32	81	95	61		
Number of Newly Diagnosed TB HIV +ve pa- tients started TB Treatment	96	155	159	204		
TOTAL	1245	1429	1889	1454		

TB/HIV REPORT: 2007/2008 AND 2008/200913






CONCLUSION:

RICHMOND HOSPITAL STILL HAS A LONG WAY TO GO IN TERMS OF FUNCTIONING AT ITS OPTIMAL LEVEL AND PROVIDING THE BEST SERVICE DELIVERY FOR OUR PATIENTS IN THE KZN PROVINCE .

IN CONCLUSION I WOULD LIKE TO ADD THAT WITH GOOD MANAGE-MENT AND A LOT OF HARD WORK I'M SURE RICHMOND HOSPITAL WILL EXCEL AT BEING THE BEST.



THIS ALL FOLKS



COMPILED BY: SUDHESHAN PILLAY RICHMOND HOSPITAL TEL.: 033—212 2170 E-MAIL: sudheshan.pillay@kznhealth.gov.za